2023

SAFETY MANUAL

MANAGERS, COACHES, UMPIRES & PARENTS LEAGUE ID#04054712



LEAGUE PHONE #: 530-521-3030

WEBSITE: www.chicocentral.org

LEAGUE EMAIL: info@chicocentral.org

EMERGENCY#: 911

Chico Fire Non-Emergency: 897-3700

Chico Police Non-Emergency: 897-4900

Poison Control: 1-800-222-1222

INCIDENT REPORTING (President) 530-521-3030

EMERGENCY#: 911

Chico Fire Non-Emergency: 897-3700

Chico Police Non-Emergency: 897-4900

Poison Control: 1-800-222-1222

CHICO CENTRAL LITTLE LEAGUE

	2022-2023 BOARD OF DIRECTORS			
Board Position	Name	Phone	Email	
President	Mike Knight	530-521-3030	president@chicocentral.org	
Vice President	Will Clark	530-354-6323	vp@chicocentral.org	
Treasurer	Josh Hubbard	530-828-9838	treasurer@chicocentral.org	
Secretary and Information Officer	Laurie Sevier	916-966-7855	secretary@chicocentral.org	
Player Agent	Matt Thomas	530-826-6126	playeragent@chicocentral.org	
Assistant Player Agent/Website	Greg Anderson	530-228-4450	asstplayeragent@chicocentral.org	
Safety Officer	Aaron Mathrole	916-834-9838	safetyofficer@chicocentral.org	
Upper Division Commissioner	Sheila Mathrole	530-834-9839	upperdivisioncommissioner@chicocentral.org	
Lower Division Commissioner	Kourtney VanWert	925-421-7105	lowerdivisioncommissioner@chicocentral.org	
Playing Fields Commissioner	Cory Barrow	530-370-0767	kelvinday@hotmail.com	
Umpire-In-Chief	Kevin Peters	530-953-5115	umpirechief@chicocentral.org	
Sponsorship and Fundraising	Kelsey Allen	530-321-7972	fundraisingt@chicocentral.org	
Manager Assistant Fundraising	Darlene Giampaoli	530-566-6596	asstfundraising@chicocentral.org	
Equipment Manager	Kyle Dahlgren	530-521-9215	equipment@chicocentral.org	
Concessions Manager	Sara Knight	530-518-4737	concessions@chicocentral.org	
Coaching Coordinator	N/A -	111-111-1111	coachingcoordinator@chicocentral.org	

Submission of Safety Manual

This Safety Manual will be submitted annually to LL International along with the required Registration form.

Facility Survey

Each year the League Safety Office will complete the Little League Facility Survey. This form is available on the ASAP web site. The completed form will be reviewed by the members of the Chico Central Little League Board of Directors. (Forms are available on the Little League web site: www.littleleague.org_)

Distribution of Safety Manual

This Safety Manual is to be distributed to all Managers, Board Members and any parent requesting a copy. A copy will be provided to the District Safety Officer. CCLL will maintain copies in lock boxes at PVHS, Elks, Wildwood, Neal Dow, and Wymore Field locations.

Submission of League Rosters

The Player Agent shall submit rosters annually through the Little League Data Center to qualify players for insurance.

Concession Stand Safety

Chico Central Little League operates one concession

stand at the Elks field. The menu consists primarily of pre-packaged food, drinks, and snacks and shall be posted and approved by the Board of Directors. Our Concession Stand Safety Procedures shall be posted inside the concession stand at the Elks. This policy is included within this Safety Plan for reference.

Code of Conduct Contract

All managers are required to sign the Volunteer Code of Conduct Contract prior to team assignment.

Little League Volunteer Application

Managers, coaches, board members and any others, volunteers or hired workers, who provide regular services to the league and/or have repetitive access to or contact with players or teams must fill out application form as well as provide a government-issued photo identification card for ID verification. Background checks on all applicants will be completed prior to the season's start in accordance with Little League guidelines. The CCLL President will retain these forms for the year of service. Anyone refusing to fill out the Volunteer Application is ineligible to be a league member.

Required Clinics

All coaches and managers are required to attend a CCLL sanctioned Fundamental Training Clinic.

CCLL Coaches Clinics for 2023:

Feb. 2nd, 2023 6pm @ Mangrove Round Table Pizza, Chico, Ca

At least one manager and/or coach from a team, and Umpires, must have First-aid and CPR training. This training is provided by Enloe Hospital. Manager/coaches training must be completed by March 1, each year. Umpires must be trained by start of regular season.

Certification is for 3 years, but 1 representative must attend annually.

First-Aid Clinics for 2023:

Feb. 2nd, 2023 6pm @ Mangrove Round Table Pizza, Chico, Ca

All umpires are required to attend a CCLL sanctioned Umpires Rules & Mechanics Clinic, to include rules and safety, each year. This instruction is provided by the District 47 UIC.

Umpires Clinics for 2023:

Feb. 18th @ Feb. 19th @ Elks Lodge, Chico, Ca

Rules Training TBD Mechanics Training TBD



A S A P [a safety awareness program]

The following is a set of Safety Tools for Managers and Coaches. Please Use Them!

Reporting Accidents and Injuries

Within 48 hours of any incident Report to the Safety Officer (or other members of the Safety Committee if the Safety Officer is unavailable), at the phone numbers listed above, any incident that causes personal injury, requires medical attention, including first aid, or passive treatment such as evaluation and diagnosis of the nature or extent of injury, or requires a period of rest.

Include in your report all or as much of the following information as possible:

- -The name and phone number of the person(s) involved;
- -The date, time and location of the incident;
- -As detailed description of the incident as possible;
- -Your preliminary assessment of the nature and extent of the injury
- -Your name and phone number.

Within 48 hours of receipt of an Accident or Injury Report, the Safety Officer will:

-Contact the injured person or the person's parent or guardian;

-Obtain information missing from or supplementing the reported information;

-Check the status of the injured person(s);

-In the event medical treatment, including but not limited to ambulance or emergency room care, has been required, supply insurance coverage and claims information to the injured person(s), parent or guardian of the injured person(s), as appropriate.

-In case of serious injuries requiring extended medical or other care, the Safety Officer will check periodically with the injured person(s) or the parent or guardian on the status of the injury and to determine if other assistance is required. Such periodic checks will continue until the Safety Officer is advised the claim is "closed" or until the person, if a player, has returned to regular league play.

Communicable Disease Procedures

-Stop Bleeding. Cover open wounds. Change any blood covered or spattered uniform before resuming play

-Use gloves when blood or other bodily fluid contact is possible. Take every precaution to prevent contact between skin and blood or other bodily fluids

-Wash hands immediately after contact with any bodily fluid

-Clean and disinfect all blood contaminated surfaces and equipment

-Properly and immediately dispose of dressings, gloves or other disposable articles after use in contact with blood or other bodily fluids.

Lightning Evacuation Procedures

Stop Game/Practice.

Maintain a safe distance from metal fencing and posts, including dugouts.

Do not hold a metal bat.

Move to the safety of an enclosed car or truck until the umpires and coaches determine it is safe to continue play.

HYDRATION

Good nutrition is important for children. Sometimes, the most important nutrient children need is water -

Especially when they're physically active. When children are physically active, their muscles generate **heat**

Thereby increasing their **body temperature**. As their body temperature rises, their cooling

mechanism – sweat - Kicks in. When sweat evaporates, the body is cooled.

Unfortunately, children get hotter than adults during physical activity and their body's cooling mechanism is not as efficient as adults. If fluids aren't replaced, children can become **overheated**.

Allow water breaks every 15 - 30 minutes and allow players to obtain a drink when they feel it is needed if before the scheduled breaks!!

Safety is everyone's job!!

Prevention is the key to avoiding or reducing accidents and injury.

Report all hazardous conditions to a Safety Committee Member, immediately.

Don't play on unsafe fields or with unsafe equipment.

Be sure players are fully equipped with proper safety equipment at all times.

Check your team's equipment thoroughly and often.

CODE OF CONDUCT

Speed Limit 5 mph in and about roadways and parking lots while attending Chico Central Little League functions.

No Alcohol allowed in any parking lot, field, or common areas in or about any field at which Chico Central Little League teams regularly play.

No profanity or criticism of umpires at any time.

No playing in parking lots at any time.

No climbing of trees at the Elk's Field at any time or at other Fields at which Chico Central Little League teams are playing or preparing to play.

Use Crosswalks when crossing roadways. Always be alert for traffic.

No Swinging of bat or throwing baseballs at any time within the walkways and common places at which Chico Central Little League teams play, are playing or are preparing to play.

No throwing balls against dugouts or against backstops.

Catchers must use full gear, including masks with throat protectors and protective cups whenever warming up a pitcher.

No rock throwing.

No horse play.

No fence climbing.

Be alert at all times for foul balls and errant throws.

During games, players not in the game, coaching first base or in the bull pens must **remain in the dugout** area in an orderly fashion.

After the final game of the day, the visiting team is responsible to return League Equipment to the storage areas, clean up the field, and at the Elk's Field, lock the washrooms.

After each game, each team must remove all trash from its dugout and stand areas.

Gates to fields must remain closed at all times.

Remember that all conduct and safety rules apply to both games and practices.

Failure to comply with the above rules may result in expulsion from the field. Cases of repeated or flagrant violation may result in permanent exclusion from League games.

SAFETY CODE

Prior to games, Managers and Umpires must confirm and agree on safety & emergency procedures. Call 911 in an emergency.

First-Aid Training: At least one manager and/or coach from a team and Umpires must have first-aid and CPR training. This training is provided by Enloe Hospital, Chico, CA. Training must be completed by start of regular season. Certification is for 2 years.

First-Aid Kits: Each field storage area and each Junior, Senior, TOC, All Star or other traveling team, must be equipped with a fully stocked first-aid kit as supplied by the League prior to the commencement of League games each season.

Inspect Fields: Fields should be inspected for holes, rocks, damage, glass or other hazards prior to each use by both the managers and umpires.

Do not play games or practice when unsafe weather, lighting or field conditions exist. Lightning is a particular hazard to be avoided

Equipment not in use must be stored in dugouts or the field storage area.

A procedure for foul ball retrieval should be established and adhered to for all games and practices.

Properly space warm-up players to avoid injury due to wild throws or missed catches.

All warm-ups should be confined to playing fields, not common areas frequented by spectators.

Inspect Equipment: Regularly inspect equipment to identify damage. Dispose of or, if permissible, repair damaged equipment before further use and possible injury. Destroy or render as un-usable prior to discarding to ensure they cannot be used by anyone.

Only Little League Approved batting helmets may be used, and must be worn by the batter, in games and practices.

Below the Junior Division, head-first sliding is not permitted except when returning to a previously occupied base.

Catchers during warm-ups and games must wear a catcher's helmet, equipped with mask and throat guard, plus chest protector, shin guards and protective cup and athletic supporter (males) NO EXCEPTIONS. All male players must wear athletic supporters during practices and games.

Do not conduct sliding practice into a fixed base.

Managers, Coaches and Umpires must immediately Stop "horse play" if it erupts at a game or practice.

Watches, rings, pins, necklaces, or metallic items may not be worn at practices or games.

Only players may warm up pitchers, before or during a game (Rule3.09).

No "On-Deck" batter or warm-up swings in the dug-outs are permitted below the Junior Division

<u>DO:</u>

Reassure and aid injured, frightened, lost or disoriented persons.

Get medical attention as soon as possible, and whenever it appears to be needed.

Know your limits. When in doubt: GET HELP. Be alert for signs of injury (Blood, swelling, joint deformity, loss of consciousness, etc.)

Listen to inured persons for a description of how the injury occurred and what and where it hurts. Calming the injured person may be the first required step.

If a broken bone or torn tissue is suspected, feel the suspect area gently and carefully. Note signs of grating. Listen for clicking of joints. Note any joint or body part the injured person guards or does not wish to move.

Bring each Player's Registration form to each game and practice. The form authorizes Medical Treatment if a player is injured and no parent or guardian is on hand to consent in case of an Emergency.

Arrange for a cell-phone to be on-hand at any practice or game facility at which there is no public phone.

<u>DON'T:</u>

Administer Medications unless you are licensed to do so.

Give anything but water to an injured person.

Hesitate to render aid if it is needed. Be afraid to ask for Help.

Transport an injured person, except in case of extreme emergency.

Leave children unattended at or after practices or games.

Hesitate to report actual or potential safety hazards to the League Safety Officer, immediately.



To be positive and to respect each child as an individual.

To set reasonable expectations for each player and for the team.

To teach players the values of winning and losing.

To be open to ideas, suggestions and the help of others.

To never holler at any member of the opposing team or umpires. Any confrontation will be handled in a respectful, quiet and individual manner.

WHAT DO I EXPECT FROM YOU AS PARENTS AND FAMILY?

To come out and enjoy the game. Cheer to make all players feel important.

To allow me to coach and run the team.

To try not to question my leadership. All players will make mistakes and so will I.

Do not holler at me, the players or the umpires. We are all responsible for setting examples for children. We must be the role models in society today. If we eliminate negative comments, the children will have an opportunity to play without any unnecessary pressures and to learn the value of sportsmanship.

If you wish to question my strategies or leadership, please do not do so in front of the players or fans. My phone number will be available for you to call at any time if you have a concern. I will also be available if you wish to offer your services at practice. A helping hand is always welcome.

Finally, don't expect the majority of children playing Little League baseball to have strong skills. We hear all our lives that we learn from

Reasonable and Consistent Expectations:

WHAT DO I EXPECT FROM MY PLAYERS?

To be on-time for practices and games.

To always do their best whether in the field or on the bench.

To be cooperative at all times and share team duties.

To respect not only others, but themselves as well.

To be positive with teammates at all times.

To try not to become upset at their own mistakes or those of others ... we will all make our share of mistakes this year. We must support one another.

To understand that winning is only important if you can accept losing. Both are essential parts of any sport.

WHAT CAN YOU AND YOUR CHILD EXPECT FROM ME?

To be on time for all practices and games.

To be as fair as possible in giving playing time to all players.

To do my best to teach the fundamentals of the game.

our mistakes. Let's allow them to make their mistakes, but always be there with positive support to lift their spirits!



SIGNS AND SYMPTOMS

These signs and symptoms may indicate that a concussion has occurred.

1	SIGNS OBSERVED BY COACHING STAFF
	Appears dazed or stunned
	Is confused about assignment or position
	Forgets sports plays
	Is unsure of game, score, or opponent
	Moves clumsily
	Answers questions slowly
	Loses consciousness (even briefly)
	Shows behavior or personality changes
	Can't recall events prior to hit or fall
	Can't recall events after hit or fall



ACTION PLAN

If you suspect that a player has a concussion, you should take the following steps:

- 1. Remove athlete from play.
- Ensure athlete is evaluated by an appropriate health care professional. Do not try to judge the seriousness of the injury yourself.
- Inform athlete's parents or guardians about the known or possible concussion and give them the fact sheet on concussion.
- Allow athlete to return to play only with permission from an appropriate health care professional.


It's better to miss one game than the whole season.

For more information and to order additional materials free-of-charge, visit: www.cdc.gov/ConcussionInYouthSports


Rule 1.08 NOTE 1:



Rule 1.17



Rule 3.09







Keep'em Safe! Kids Aren't Cargo!

dren 5-15 yean of age Kuda should ride in the back sent with sear beins fastened leading cause of death for chil-· Motor vehicle crashes are the

· Passengers who are ejected from a vehicle are three times more likely to the than those who remain in the vehicle. Children riding in the best of busies have no safety restraining denotes to protect them in case of an accident.

appression free the Nations Rightsy Ingly Appression

10.00

If You Hear It, Clear It If You See It, Flee It;



REMENDER

- Internet radar websites, dedicated storm warning Track approaching storms the best way possible: system at field, or other storm warnings
- away: Have players and spectators go to enclosed Evacuate fields when storms are about 10 miles building or to cars with windows rolled up .
- Clear fields immediately after thunder has been heard or lightning seen! .

PLEASE WAIT!

- Wait 30 minutes before returning to play after last sign of lightning activity in your area
- Cars shouldn't leave until the game is called, so all players can be accounted for

Guidelines from the Nettonal Octaanic and Atmospheric Administration's (NDAA) Nettonal Weether Service

Volunteer Code of Conduct Contra

The board of directors of _____ Little League has mandated the following Code of Conduct. All coaches and managers will read this Code of Conduct and sign in the space provided below acknowledging that he or she understands and agrees to comply with the Code of Conduct. Tear the signature sheet on the dotted line and mail to ______, Safety Officer.

Little League Code of Conduct:

No board member, manager, coach, player or spectator shall, at any time:

- Lay a hand upon, push, shove, strike, or threaten to strike an official.
- Be guilty of heaping personal verbal or physical abuse upon any official for any real or imaginary belief of a wrong decision or judgment.
- Be guilty of an objectionable demonstration of dissent at an official's decision by throwing of gloves, helmets, hats, bats, balls, or any other forceful unsportsman-like action.
- Be guilty of using unnecessarily rough tactics in the play of a game against the body of an opposing player.
- Be guilty of a physical attack upon any board member, official manager, coach, player or spectator.
- Be guilty of the use of profane, obscene or vulgar language in any manner at any time.

- Appear on the field of play, stands, or anywhere of GHLL complex while in an intoxicated state. Intoxicated will be defined as an odor or behavior
- Be guilty of gambling upon any play or outcome c game with anyone at any time.
- Smoke while in the stands or on the playing field any dugout. Smoking will only be permitted in deenated areas which will be 20 feet from any spectat stands or dugouts.
- Be guilty of publicly discussing with spectators in derogatory or abusive manner any play, decision o personal opinion on any players during the game.
- As a manager or coach, be guilty of mingling with fraternizing with spectators during the course of th game.
- Speak disrespectfully to any manager, coach, offic representative of the league.
- Be guilty of tampering or manipulating any league rosters, schedules, draft positions or selections, off score books, rankings, financial records or procedu
- Challenge an umpire's authority. The umpires shal have the authority and discretion during a game to penalize the offender according to the infraction up and including expulsion from the game.

The Board of Directors will review all infractions of a Code of Conduct. Depending on the seriousness or frequency, the board may assess additional disciplina action up to and including expulsion from the league.

Little League Code of Conduct and promise to adhere to its rules and regulat

Print name of Manager

Signature of Manager

Coach #1

I have read the

Team name and division

Date

Coach #2

	The second residue a second
Activities/	Reporting
Mell Allieg	Reputning

A Safety Awareness Program's Incident/Injury Tracking Report


Incident occurred while participating in: A.) Baseball Softball Challenger B.) Challenger T-Ball (5-8) Minor (7-12) Senior (14-16) Big League (16-18) C.) Tryout Practice Game Travel to Travel from Other (Describe): Position/Role of person(s) involved in incident: D.) Batter Baserunner Pitcher Third Short Stop Left Field	Date of Birth: Age: Sex: □ Male □ Fe Home Phone: () Work Phone: () City TAD Major (9-12) □ Junior (13-14)		
Address:	Age:Sex: □ Male □ Fe Home Phone: () Work Phone: () City TAD Major (9-12) □ Junior (13-14)		
City: State ZIP: Parent's Name (If Player): Parents' Address (If Different): Incident occurred while participating in: A.) Baseball Softball Challenger B.) Challenger T-Ball (5-8) Minor (7-12) Senior (14-16) Big League (16-18) C.) Tryout Practice Game Travel to Travel from Other (Describe): Position/Role of person(s) involved in incident: D.) Batter Baserunner Pitcher Third Short Stop Left Field	Home Phone: () Work Phone: () City TAD Major (9-12) □ Junior (13-14)		
Parent's Name (If Player): Parents' Address (If Different): Incident occurred while participating in: A.) Baseball Softball Challenger B.) Challenger T-Ball (5-8) Minor (7-12) Senior (14-16) Big League (16-18) C.) Tryout Practice Game Travel to Travel from Other (Describe): _ Position/Role of person(s) involved in incident: D.) Batter Baserunner Pitcher Third Short Stop Left Field	Work Phone: () City TAD Major (9-12) □ Junior (13-14)		
Parent's Name (If Player): Parents' Address (If Different): Incident occurred while participating in: A.) Baseball Softball Challenger B.) Challenger T-Ball (5-8) Minor (7-12) Senior (14-16) Big League (16-18) C.) Tryout Practice Game Travel to Travel from Other (Describe): _ Position/Role of person(s) involved in incident: D.) Batter Baserunner Pitcher Third Short Stop Left Field	Work Phone: () City TAD Major (9-12) □ Junior (13-14)		
Incident occurred while participating in: A.) Baseball Softball Challenger B.) Challenger T-Ball (5-8) Minor (7-12) Senior (14-16) Big League (16-18) C.) Tryout Practice Game Travel to Travel from Other (Describe): Position/Role of person(s) involved in incident: D.) Batter Baserunner Pitcher Third Short Stop Left Field	TAD Major (9-12) □ Junior (13-14)		
Incident occurred while participating in: A.) Baseball Softball Challenger B.) Challenger T-Ball (5-8) Minor (7-12) Senior (14-16) Big League (16-18) C.) Tryout Practice Game Travel to Travel from Other (Describe): Position/Role of person(s) involved in incident: D.) Batter Baserunner Pitcher Third Short Stop Left Field	TAD Major (9-12) □ Junior (13-14)		
B.) Challenger T-Ball (5-8) Minor (7-12) Senior (14-16) Big League (16-18) C.) Tryout Practice Game Travel to Travel from Other (Describe): Position/Role of person(s) involved in incident: D.) Batter Baserunner Pitcher Third Short Stop Left Field	Major (9-12) 🛛 Junior (13-14)		
Senior (14-16) Big League (16-18) C.) Tryout Practice Game Travel to Travel from Other (Describe): Position/Role of person(s) involved in incident: D.) Batter Baserunner Pitcher Third Short Stop Left Field			
□ Travel to □ Travel from □ Other (Describe): _ Position/Role of person(s) involved in incident: D.) □ Batter □ Baserunner □ Pitcher □ □ Third □ Short Stop □ Left Field □			
D.) Batter Baserunner Pitcher Third Short Stop Left Field	□ Tournament □ Special Event ;):		
Third Short Stop Left Field			
a simple a second and a second	Catcher		
Type of injury:			
Was first aid required? □ Yes □ No If yes, what:			
Was professional medical treatment required? □ Yes □ No (If yes, the player must present a non-restrictive medical release	If yes, what:		
Type of incident and location:			
A.) On Primary Playing Field B. □ Base Path: □ Running or □ Sliding □ Hit by Ball: □ Pitched or □ Thrown or □ Batted	.) Adjacent to Playing Field D.) Off Ball Fie ☐ Seating Area ☐ Travel: ☐ Parking Area ☐ Car or ☐ Bi		
 □ Collision with: □ Player or □ Structure □ Grounds Defect 	.) Concession Area ☐ Walking □ Volunteer Worker □ League Acti		
□ Other:	🗆 Customer/Bystander 🛛 🗆 Other:		
Please give a short description of incident:			
Could this accident have been avoided? How:			
This form is for Little League purposes only, to report safety haz tive ideas in order to improve league safety. When an accident o	zards, unsafe practices and/or to contribute i		

Accident Notification Form available from your league president and send to Little League Headquarters in Williamsport (Attention: Dan Kirby, Risk Management Department). Also, provide your District Safety Officer with a copy for District files. All personal injuries should be reported to Williamsport as soon as possible.

Prepared By/Position:	 Phone Number: ()
Signature:	Date:

CONCESSION STAND POLICY Chico Central LITTLE LEAGUE

- 1. Adult supervision must be in effect at all times.
- 2. All volunteers will wash their hands on a regular basis. (Hand Sanitizer available)
- 3. Un-wrapped food must be handled with gloves, paper towels or plastic wrap.
- 4. No glass containers of any type will be sold at the concession stand.
- 5. Everything must be cleaned up and put away at the end of each shift.
- 6. A complete First-aid Kit will be kept in the concession stand.
- 7. A fire extinguisher shall be kept in the concession stand for emergency use.
- 8. A list of emergency phone numbers will be posted in the concession stand.



This volunteer application should only be used if a league is manually entering or an outside background check provider that meets the standards of Little Lea THIS FORM SHOULD NOT BE COMPLETED IF A LEAGUE IS UTILIZING THE JDP Q LittleLeague.org/leaglBGcheck for more information. A COPY OF VALID GOVERNMENT ISSUED PHOTO IDENTIFICATION MUST BE <u>A</u> COMPLETE THIS APPLICATION.	UICKAPP.	ations 1(c)9. Visit	7. Have you ever been refuse ineligible lat? If yes, explain:	yes to Question 7, the local l	eague must contact the Li	sted on any youth organization Yes
All RED fields are required.			League Official	Umpire	Manager	Concession Stand
Name	Date		Coach	Field Maintenance	Scorekeeper	Other
Address			Please list three references, o youth program:	at least one of which has kn	owledge of your particip	ation as a volunteer in a
City State Zip			Name/Phone			
Social Security # (mandatory)						
Cell Phone Business Phone Home Phone: E-mail Address:						
Home Phone: E-mail Address						
Occupation						ASE ATTACH A COPY OF THAT ST BSITE: LittleLeague.org/BgStateLo
Employer						tion to conduct background check eview of sex offender registries (so
Address			history records. I understand that background. I hereby release an officers, employees and volunte that, regardless of previous appo	If appointed, my position is con- d agree to hold harmless from lis as thereof, or any other person- intments, Little League is not able term, I am subject to suspension	ditional upon the league rece ability the local Little League, or organization that may pro gated to appoint me to a volu	nay not be me), child abuse and cr living no inappropriate information Liffe Legges Baseball, Incorporate zvide such information. I also under inteer position. If appointed, I under val by the Board of Directors for vio
Previous volunteer experience (including baseball/softball and year):			Applicant Signature			Date
						Date
Do you have children in the program? If yes, list full name and what level?	∐ Yes	□ No	Applicant Name (please pri			
Special Certification (CPR, Medical, etc.)? If yes, list:	_	_	NOTE: The local Little League a creed, color, national origin, mo			against any person on the basis o
3. Do you have a valid driver's license? Driver's License#: State	🗌 Yes	□ No				
					GUE USE ONLY:	
4. Have you ever been charged with, convicted of, plead no contest, or guilty to any crimminor, or of a sexual nature?	e(s) involving	g or against a	-	pleted by league officer		on
If yes, describe each in full:	Yes	□ No		ground check (minimum of we Regulation 1(c)(9) for a		quirements
(If volunteer answered yes to Question 4, the local league must contact the Little Leag	gue Security	Manager.)				cplinary Database and Little
5. Have you ever been convicted of ar plead no contest or guilty to any crime[s]?	🗌 Yes	□ No	League Internatio	onal Ineligible List)*	OR	
If yes, describe each in full:			National Crimine	Database also de la D	H.C. Contract Cold Co	ort's Centralized Discplinary

Last Updated: 10/11/2021